Micro IV

Single Gas Detector

Operations Manual



GfG Instrumentation

1194 Oak Valley Dr, Ste 20, Ann Arbor MI 48108 USA (800) 959-0329 • (734) 769-0573 • www.goodforgas.com

Table of Contents

Introduction	1
For Your Safety	1
Application and Use	1
General Description	1
Detection Principle	
Electrochemical Sensor (EC)	
Operation	
Detection Mode	
Turning the Monitor On	
Display Illumination	
Turning the Monitor Off	
Alarm	
Alarm Signals	
Oxygen Monitoring	
Battery	
Battery Alarm	
Check Battery Capacity	
Time and Date	5
Service Mode	5
Activation	5
Confidence Beep	6
Zeroing – Adjust Zero Point	6
Calibration – Sensitivity Calibration	
Calibration procedure for toxic gases:	
Sensor Replacement	
Configuration Program	
Data Logger	
Appendix	
Cleaning	
Service and Repair	
Maintenance and Inspection	
Spare Parts	
Sensors and Detection Ranges	
Sensor Specifications	
Alarm Thresholds – Standard Settings and Test Gas Chart	
Technical Data	
Warranty	. 19

Introduction

For Your Safety

This manual describes the proper use of the product and serves to prevent dangers. This manual must be carefully read by all individuals who have or will have the responsibility of using or servicing this product. As with any piece of complex equipment, the GfG Micro IV will do the job it is designed to do only if it is used and serviced in accordance with the manufacturer's instructions. If the product is not used and serviced in accordance with the instructions in this manual the warranty will be rendered void. The above does not alter statements regarding GfG's warranties and conditions of sale and delivery. Before operating the detector, use the operational beep to check the battery status, the alarm signal, and the device's readiness for operation.

Application and Use

The Micro IV is meant for personal safety in ambient conditions. It is a pocket-sized detector for your personal protection from gas hazards. The detector operates continuously in diffusion mode and triggers visual and audible alarms if dangerous gas concentrations build up. The Micro IV is approved for use in potentially explosive areas and carries the following approval:

c-UL-us Class 1, Div. 1, Groups A, B, C, D Temperature Code T3C

General Description

The Micro IV is a very small and convenient single gas detector. Depending on the sensor it can be used to monitor toxic gases, hydrogen, or oxygen. The Micro IV stores long-term and short-term average values (TWA, STEL). The event logger records when the alarm was triggered, which kind of alarm was activated (A1, A2, A3, STEL, TWA), and what gas concentration was measured. An infrared interface enables data transfer to a docking station.

Detection Principle

For measuring toxic gases and oxygen the Micro IV uses electrochemical (EC) sensors.

Electrochemical Sensor (EC)

The electrochemical cells contain an electrolyte, a working electrode (anode), a counter electrode (cathode), and, depending on the sensor type, a reference electrode. The cell adapts to the gas that is to be monitored via specific electrodes and a suitable electrolyte. The electrochemical reaction generates an electrical signal that is proportional to the gas concentration. GfG sensor cells utilize capillary diffusion barrier technology which, in combination with an additional temperature compensation, prevents inaccuracies caused by changing atmospherical pressure and temperature.



Operation

Detection Mode

The detection mode provides various functions, which the user must know for proper operation of the Micro IV gas monitor.

Turning the Monitor On

Turn the Micro IV on before you enter a confined area. Only this prevents accidents caused by gas hazards. To turn on the monitor simply insert the battery or, if the battery is already in place, briefly push .

During the first stage of the warm-up the Micro IV will check to see if a valid sensor is installed. If not, the LED flashes and the display reads **SENS.ERR**. This error message is displayed until a valid sensor is plugged in.

Micro IV then does a complete self-check. Both LEDs light up briefly, and the buzzer sounds for approximately 1 second. A test of display segments (all segments switch on) and battery capacity is displayed (see Check Battery Capacity). The warm-up time of the sensor is indicated by a countdown in the display (only during initial activation or after replacing the battery).

Once the self-check is complete, the Micro IV turns to detection mode. The LCD display indicates the gas and the concentration, e.g.:

Display 0.0 PPM alternating with 0.0 CO

Either a visual or an audible confidence beep (in regular intervals) can be activated during the detection mode. This signal ensures that the detector is ready for operation. This signal can be turned on or off (see ConfidenceBeep).

Display Illumination

The display illumination will be turned on for approximately 5 seconds by pressing any button briefly.

Peak and Minimum Values, Short-term and Long-term Averages

The Micro IV is equipped with memory for peak and average values. Push to read the minimum value measured by the oxygen sensor or the peak value measured by the TOX sensor. For TOX models you can push again to indicate STEL and TWA values. For OX sensors the display shows the minimum value first. Pushing again indicates the maximum value. If you do not hit any key, the detector turns to the standard display mode after 5 seconds without making any changes. While the peak or average values are displayed, you can delete the value by pushing QUIT. The stored value can also be deleted by turning the detector off or by removing the battery.

Turning the Monitor Off

The current consumption of the Micro IV is very low. A single AA battery is sufficient for continuous operation for up to 6 months, depending on alarm and display conditions.

Turn OFF Press for approximately 5 seconds (hold until the display reads off).

Alarm

Should the gas concentration exceed a pre-set threshold, visual and audible alarms are triggered immediately. **The Micro IV has several alarm thresholds:**

Detectors for:	Display	Alarm Thresholds	
	A 1	Alarm 1, exceeding .	••
Toxic Gases	A 2	Alarm 2, exceeding .	
	A 3	Alarm 3, exceeding .	
	A 1	Alarm 1, falling below	••
Oxygen	A 2	Alarm 2, falling below	••
	A 3	Alarm 3, exceeding .	

The A1, A2, and A3 thresholds are instantaneous concentration alarms.

The alarms for TLV and STEL can be activated with the configuration program.

Alarm Signals

The alarms are distinguished by means of different flash and sound frequencies of the visual and audible alarm signals:

Alarm	Audible and Visual Alarm	Alarm Signal	Priority	
A 1	Slow sound and flash frequency	2 x @ 2 x 🌣	low	A
A 2	Medium sound and flash frequency	4 x ◎□ 4 x △	medium	
A 3	Fast sound and flash frequency	8 x ©□ 8 x ┶	high	

The LCD display indicates the gas and the alarm threshold, e.g.

Display 27.5 A2 alternating with 27.5 H₂S

Oxygen Monitoring

Sour gases like $\mathrm{CO_2}$ and $\mathrm{SO_2}$ are easily absorbed by the electrolyte of the oxygen sensor. This results in an increased oxygen signal of, for example, approximately 0.3% of the measurement value per 1% volume $\mathrm{CO_2}$. The oxygen sensor, therefore, cannot be recommended for continuous measurement in concentrations above 25% volume $\mathrm{CO_2}$. If the carrier gas is a gas with a molecular weight that is different from that of nitrogen, the display values may also be incorrect.

There are no oxygen sensor cross-sensitivities for toxic gas concentrations within the TLV range.

Battery

The Micro IV is powered by one 1.5 V AA alkaline cell. This battery allows continuous operation for up to 6 months. The operational time may be reduced by frequent alarms, by display indication (versions with display), or by the confidence beep. The correct battery type is: **Duracell MN 1500 or Energizer AA**.

Battery Alarm

The Micro IV monitors the battery voltage continuously and gives a warning if it falls below the minimum voltage (equivalent to approximately 5% of the battery capacity). A low battery is indicated by an audible alarm.

Audible Battery Alarm	Alarm Signal	
Fast sound frequency (2 strokes)	2 x ℂ◯ 6 second pause; 2 x ℂ◯, etc.	

The LCD display indicates the battery capacity "XX bAT" e.g.

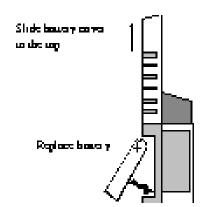


The remaining capacity after the first battery alarm allows detection for at least another 15 minutes. For safe operation the battery should be replaced as soon as possible.

Should the battery voltage become so low that proper functioning is no longer possible, the detector turns off automatically. The display reads **OFF**. This reading is shown until the battery is replaced or until the battery is completely exhausted.

Battery Replacement (only in safe areas, i.e. outside of Ex-areas)

The Duracell MN 1500 or Energizer AA battery must be inserted or replaced in a safe area only. Check for correct polarity when installing the battery (insert the positive pole first). Once the battery is in place, the Micro IV performs a self-check, testing the visual and audible alarms.



For battery replacement slide the battery cover up. Then take the old battery out and replace it with a new one.

Note:

- Only use the approved battery type for operation in hazardous areas!
- Check for correct polarity of the new battery!
- Insert the battery + pole first!

Check Battery Capacity

The remaining battery capacity is shown after pressing ▼ briefly.

The capacity is also shown in the LCD display: e.g. 90 bAT = 90% battery capacity



In addition to this, the detector performs a self-check after the device is turned on.

Time and Date

By pressing ▼ for approximately 2 seconds, the display shows the time. The date is shown by pressing ▼ again briefly while the time is displayed. The indication is done in the typical format for your country. The time and date of the Micro IV can be set automatically with the DS220 Docking Station or with a configuration adapter. Replacing the battery resets the time and date to 01.01.1980 0:00.

Service Mode

In the service mode you can check the confidence beep and the calibration (sensor adjustment). Adjustment procedures are done with the keypad.

Activation

ACTIVATION OF SORVICE MENT	Press QUIT and ▼ simultaneously, and hold for approximately 2 seconds.
Display Service	

Once you activate the service menu, you can select individual menu points one after the other by pressing **V**. These menu points are:

	Key	Display	Information
	▼ QUIT		Press both keys for approximately 2 seconds.
Г		SERVICE	Service mode activated.
		BEEP	Edit confidence beep settings.
l			
		AUTO ZPT	Adjust zero point.
		AUTO CAL	Calibrate the device.
$ _{L}$		EXIT	Press QUIT to exit the service mode.
L			Back to the first option.

Menu points are shown in the display. They can be selected with QUIT. The service menu is deactivated by selecting EXIT or automatically after 30 seconds if you do not hit any key.

Confidence Beep

In the standard setting the alternating display of gas and unit indicates that the detector is operating in detection mode. An additional audible or visual confidence beep can be activated, reminding the user in regular intervals that the detector is working. The confidence beep interval is 1 minute. The confidence beep can also be turned off again.

Key	Display	Information
▼ QUIT		Press both keys for approximately 2 seconds.
	SERVICE	Service mode activated.
	BEEP	
QUIT		Change confidence beep settings.
→	BEEP OFF	No confidence beep. Select with QUIT.
	BEEP OPT	Visual LED confidence beep. Select with QUIT.
	BEEP ACH	Loud audible confidence beep. Select with QUIT.
	BEEP ACL	Audible confidence beep. Select with QUIT.
 •		

Zeroing – Adjust Zero Point

Adjusting the zero point sets the Micro IV to its default zero point value. For toxic gases (e.g. CO, H_2S), clean ambient air can be used to adjust the zero point. The default value for toxic gases is 0 ppm. O2 sensors must be zeroed with 100% N2 calibration gas and a calibration adapter or the docking station.

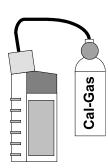
During the zero point adjustment, the instantaneous value and the type of gas are displayed, alternating with ZPT. If an error occurs during the adjustment, the display shows ERROR. Possible malfunctions include faulty sensors or gas concentrations beyond the valid tolerance. In this case please call GfG service. To reset these errors press QUIT. The Micro IV switches back to detection mode after successful adjustment.

Key	Display	Information
▼ QUIT		Press both keys for approximately 2 seconds.
	SERVICE	Service mode activated.
	BEEP	
	AUTO ZPT	
QUIT		Adjust zero point.
	0 ZPT	Default value.
	e.g.: 1 CO or 1 H ₂ S	Current Value. Alternating until sensor is adjusted or an error is indicated.
		If there is no error, detection restarts after 1 minute.
	ZPT ERR	Sensor error.
QUIT		Confirm error. Start detection.

Calibration - Sensitivity Calibration

The test gas adjustment sets the Micro IV to a gas specific default value. For toxic gas sensors make sure that the fresh air adjustment is performed before calibration. For sensitivity calibration the correct test gas is needed. For toxic gases, refer to the test report of your detector. For oxygen use clean ambient air.

Calibration procedure for toxic gases:



Put the calibration adapter over the diffusion inlet of the Micro IV. To avoid mistakes in calibration due to gas absorption make sure that the Micro IV is exposed to a constant test gas flow for approximately 3 minutes. The flow rate should be between 0.5 and 0.6 l/min. $(1.0 \text{ l/min. for CI2}, \text{CIO}_2, \text{O}_3, \text{ and HCI gases})$.

Before starting, the display shows the calibration gas concentration, which can be changed by means of \triangledown and \blacktriangle . Push QUIT to start calibration.

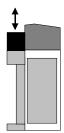
	Key	Display	Information
	▼ QUIT		Press both keys for approximately 3 seconds.
		SERVICE	Service mode activated.
		BEEP	
		AUTO ZPT	
		AUTO CAL	
	QUIT		Select sensitivity calibration.
		CAL 200	Programmable default value.
	V , A		Reduce or increase default value.
	QUIT		Start sensitivity calibration with default value.
	-	200 CAL	Default value.
		e.g: 199 CO or 50 H ₂ S	Current Value. Alternating until sensor is adjusted
•			(calibrated) or an error is indicated.
			If there is no error, detection restarts after 1 minute.
		CAL ERR	Sensor error.
	QUIT		Confirm error. Start detection.

The display readings during and after test gas calibration are the same as those for fresh air adjustment. Once the sensitivity calibration is completed successfully, the Micro IV automatically returns to detection mode after 1 minute..

NOTE: Zero point adjustment and sensitivity calibration are simplified considerably with the DS220 Docking Station.

Sensor Replacement

The sensors may only be replaced in safe areas.



Before replacing the sensor, the battery must be removed as described previously. Slide the battery cover off the casing completely. Now pull the sensor out and replace it with a new one. Reassembly is done in reverse order.

Configuration Program

The optional configuration program allows the user to connect the Micro IV to a PC with an adapter and to change the settings below:

- Alarm thresholds (exceeding, falling below, latching)
- Alarm activation and deactivation
- Block zero point adjustment and sensitivity calibration
- Event logger storage capacity (from 0 up to 1024 events)
- Data logger interval (from 30 up to 300 seconds)
- Event logger readout and PC data storage
- Data logger readout and PC data storage
- Calibration gas concentration
- Confidence beep time interval (from 6 up to 90 seconds)
- Signal adjustments, e.g.: keypad response or confidence beep (off, low, high)

Data Logger

The Micro IV is equipped with an event logger and a data logger. The event logger stores 128 events together with the measured gas concentration. When event 129 occurs, the first (oldest) event will be overwritten. The data logger is able to store 8685 measuring points, which complies with a runtime of 6 days at an interval of 60 seconds. The data logger is also designed as a loop memory.

The stored data with date and time can be downloaded to a PC with the relevant software installed.

Appendix

Cleaning

Give the Micro IV a quick visual check after use. Use a damp cloth to remove stains or dirt from the casing. Never use solvents or cleaning agents!

Service and Repair

Service is defined as maintenance, inspection, and repair of gas warning equipment. The function test must be done at least once a year and checks:

- The charge status of the battery
- The readings at zero gas and standard test gas (if necessary, the device compensates for variations)
- Alarm activation (with alarm test gas)
- Response time

This test has to be done by a qualified person, and written confirmation should be filed. In case the Micro IV needs to be repaired, this has to be done according to the manufacturer's instructions, using only genuine spare parts. Please contact GfG service.

Maintenance and Inspection

Maintenance and inspection describe measures that maintain the proper working status of the Micro IV. They include a regular check and adjustment of sensitivity and zero point. In addition to this, the working order of the detector must be checked as well.

Before safety related measurements are performed, you should check:

- The charge status of the battery
- The display (with zero gas and with test gas)
- Alarm activation

Accessories

Description	Part Number
Data download station	1419-204
6-detector docking station	1419-201
Sampling pump	1318-911
Rubber boot	1318214

Spare Parts

Description		Part Number
DURACELL MN1500 AA battery	4002-001	
Battery cover		1318315
Calibration adapter with tubing		7770-201
Calibration adapter with tubing for reactive gases (HCl and Cl ₂)		7770-201C
Ammonia (NH ₃) sensor	0 to 200 ppm	1318250
Ammonia (NH ₃) sensor	0 to 500 ppm	1318500
Carbon monoxide (CO) sensor	0 to 300 ppm	1318232
Carbon monoxide - reduced Hydrogen (CO-H) sensor	0 to 300 ppm	1318233
Carbon monoxide - reduced Hydrogen (CO-H) sensor	0 to 500 ppm	1318261
Chlorine (Cl2) sensor	0 to 10 ppm	1318245
Hydrogen sulfide (H ₂ S) sensor	0 to 100 ppm	1318236
Oxygen (O ₂) sensor	0 to 25% volume	1318231
Ozone (O ₃) sensor	0 to 1 ppm	1318257
Phosgene (COCI ₂) sensor	0 to 1 ppm	1318248
Phosphine (PH ₃) sensor	0 to 10 ppm	1318242
Hydrogen Fluoride (HF) sensor	0 to 10 ppm	1318264
Sulfur dioxide (SO ₂) sensor	0 to 10 ppm	1318150
Tetrahydrothiophene (THT) sensor	0 to 10 mg/m ³	1318168

Spare parts and accessories should be stored at an ambient temperature of 32 to 86°F (0 to 30°C). The storage time should not exceed 5 years. For batteries and sensors shorter storage times of 6 months are applicable. When storing oxygen sensors, please note that their expected lifetime is reduced.

Sensors and Detection Ranges

Sensor Type (ID)	Detection Range	Gas Resolution T-Band *		T-Band *
MK342-5	0-25% volume	Oxygen(O ₂)	$n(O_2)$ 0.1% volume ±0.3% v	
MK343-5	0-300 ppm	Carbon monoxide(CO+)	1.0 ppm	±3.0 ppm
MK344-5	0-300 ppm	Carbon monoxide(CO)	1.0 ppm	±3.0 ppm
MK344-6	0-1,000 ppm	Carbon monoxide(CO)	1.0 ppm	±5.0 ppm
MK345-5	0-100 ppm	Hydrogen sulfide(H ₂ S)	**0.1 ppm	±1.0 ppm
MK345-6	0-500 ppm	Hydrogen sulfide(H ₂ S)	**0.1 ppm	±3.0 ppm
MK346-5	0-10 ppm	Sulfur dioxide(SO ₂)	0.05 ppm	±0.3 ppm
MK347-5	0-100 ppm	Nitrogen monoxide(NO)	1.0 ppm	±3.0 ppm
MK348-5	0-50 ppm	Nitrogen dioxide(NO ₂)	0.2 ppm	±0.6 ppm
MK349-5	0-1 ppm	Phosgene (PGN)(COCl ₂)	0.01 ppm	±0.02 ppm
MK399-5	0-500 ppm	Ammonia(NH ₃)	5.0 ppm	±10.0 ppm
MK393-5	0-200 ppm	Ammonia(NH ₃)	1.0 ppm	±3.0 ppm
MK353-5	0-10 ppm	Phosphine(PH ₃)	0.05 ppm	±0.05 ppm
MK369-5	0-300 ppm	Carbon monoxide(CO-H)	1.0 ppm	±3.0 ppm
MK369-6	0-500 ppm	 		±4.0 ppm
MK376-5	0-25% volume	Oxygen(O ₂) 0.1% volume		±0.3% volume
MK377-5	0-20 ppm	Saline (SIL)(SiH ₄) 0.05 ppm		±0.10 ppm
MK379-5	0-20 ppm	Ethylene oxide (ETO)(C ₂ H ₄ O) 0.1 ppm		±0.3 ppm
MK389-6	0-2,000 ppm	Carbon monoxide(CO) 1.0 ppm		±4.0 ppm
MK390-5	0-10 ppm	Chlorine(Cl ₂)	0.1 ppm	±0.1 ppm
MK391-5	0-2 ppm	Chlorine dioxide (CLO)(ClO ₂)	0.01 ppm	±0.03 ppm
MK392-5	0- 30 ppm	Hydrogen chloride(HCI)	0.2 ppm	±0.4 ppm
MK393-5	0-200 ppm	Ammonia(NH ₃)	1.0 ppm	±3.0 ppm
MK396-5	0-2,000 ppm	Hydrogen(H ₂)	2.0 ppm	±10.0 ppm
MK402-5	0-1% volume	Hydrogen(H ₂)	0.01% volume	±0.02% volume
MK403-5	0-4% volume	Hydrogen(H ₂)	0.01% volume	±0.05% volume
MK405-5	0-100 mg/m ³	Tetrahydrothiphen (THT) (C ₄ H ₈ S)	0.5 mg/m ³	±1.0 mg/m ³
MK409-5	0-50 ppm	Hydrogen cyanide(HCN)	0.5 ppm	±1.5 ppm
MK411-5	0-1 ppm	Ozone(O ₃)	0.01 ppm	±0.02 ppm
	0-10 ppm	Hydrogen Fluoride(HF)	0.1 ppm	±0.3 ppm

^{*} T-Band = Tolerance band

** 0.1 ppm available at special request

Sensor Specifications

Pressure 800 to 1,200 Pin2. Maximum at 2.5% volume or at 2.5% of detection range (1,000 Pin2) Humidity 0 to 96% r.h.; Maximum at 0.2% volume or at 2.5% of detection range (90% r.F.) Hamperature -4 to 122°F (-20 to 90°C); Maximum at 0.2% volume or at 2.5% of detection range (90% r.F.) MX342-8-1 year in air / MX376-8-2 years in air MX343-5-5 Electrochemical sensor for carbon monoxide (CO) (DualTox) MX343-5-5 Electrochemical sensor for carbon monoxide (CO) (DualTox) Maximum at 5,000 m air / MX343-5 Maximum at 5,000 m air / MX343-5 Maximum at 5,000 m air / MX343-5 Maximum at 5,000 m at 75% of display (1,000 Pin2) Maximum at 5,000 m at 75% of display (1,000 Pin2) Maximum at 5,000 m at 75% of display (1,000 Pin2) Maximum at 5,000 m at 75% of display (150% r.F.) Maximum at 5	D		T_{20} : <10 seconds T_{90} : <20 seconds
National State Nati	Pressure	800 to 1,200 hPa:	
MK342-5 -	Humidity	0 to 99% r.h.:	
Response time	Temperature	-4 to 122°F (-20 to 50°C):	Maximum ±0.5% volume or ±2.5% of display (68°F or 20°C)
Tags	Expected lifetime:		MK342-5: 1 year in air / MK376-5: 2 years in air
Pressure 800 to 1,200 PPa Maximum 43ppm or 17% of display (1,000 PPa Maximum 43ppm or 17% of display (80°F or 20°C) Maximum 43ppm or 17% of display (80°F or 20°C) Maximum 43ppm or 17% of display (80°F or 20°C) Maximum 43ppm or 17% of display (80°F or 20°C) Maximum 43ppm or 17% of display (80°F or 20°C) Maximum 43ppm or 17% of display (80°F or 20°C) Maximum 43ppm or 17% of display (80°F or 20°C) Maximum 43ppm or 17% of display (80°F or 20°C) Maximum 43ppm or 17% of display (90°F or 20°C) Maximum 43ppm or 17% of display (90°F or 20°C) Maximum 43ppm or 17% of display (90°F or 20°C) Maximum 43ppm or 17% of display (90°F or 20°C) Maximum 43ppm or 17% of display (90°F or 20°C) Maximum 43ppm or 17% of display (90°F or 20°C) Maximum 43ppm or 17% of display (90°F or 20°C) Maximum 43ppm or 17% of display (90°F or 20°C) Maximum 43ppm or 17% of display (90°F or 20°C) Maximum 43ppm or 17% of display (90°F or 20°C) Maximum 43ppm or 17% of display (90°F or 20°C) Maximum 43ppm or 17% of display (90°F or 20°C) Maximum 43ppm or 17% of display (90°F or 20°C) Maximum 43ppm or 17% of display (90°F or 20°C) Maximum 43ppm or 17% of display (90°F or 20°C) Maximum 43ppm or 17% of display (90°F or 20°C) Maximum 43ppm or 17% of display (90°F or 20°C) Maximum 43ppm or 17% of display (90°F or 20°C) Maximum 43ppm or 17% of display (100°F or 20°C) Maximum 43ppm or 17% of display (100°F or 20°C) Maximum 43ppm or 17% of display (100°F or 20°C) Maximum 43ppm or 17% of display (100°F or 20°C) Maximum 43ppm or 17% of display (100°F or 20°C) Maximum 43ppm or 17% of display (100°F or 20°C) Maximum 43ppm or 17% of display (100°F or 20°C) Maximum 43ppm or 17% of display (100°F or 20°C) Maximum 43ppm or 17% of display (100°F or 20°C) Maximum 43ppm or 17% of display (100°F or 20°C) Maximum 43ppm or 17% of display (10°F or 20°C) Maximum 43p	 MK343-5 - Elect	 rochemical sensor for ca	rbon monoxide (CO) (DualTox)
Maximum ±3ppm or ±7% of display (1,000 RPa)			
Maximum 43ppm or 27% of display (50% r.F.) Maximum 43ppm or 27% of display (60% r.F.) Femperature	<u> </u>	800 to 1 200 hPa	
Temperature			
Temperature			
H_S: *250%, H_J: *40%, NO_; *80%, SO_; *80%, NO: *30%, CI_J: 0 to 100% (*1)	·		
A syears	-	-4 to 122 1 (-20 to 30 0).	
### ### ##############################		+	
T ₂₀ < 10 seconds T ₄₀ < 40 seconds Pressure 800 to 1,200 hPa: Maximum ±3ppm or ±7% of display (1,000 hPa) Maximum ±3ppm or ±7% of display (1,000 hPa) Maximum ±3ppm or ±7% of display (60% r.F.) Maximum ±3ppm or ±70% of display (1,000 hPa) Maximum ±3ppm or ±70% of display (1,000 hPa) Maximum ±70pm or ±10% of display (60% r.F.) Maximum ±70pm or ±10% of display (1,000 hPa) Maximum ±70pm or ±10% of display (1,000 hPa) Maximum ±70pm or ±70 of display (1,000 hPa) Maximum ±70pm or ±70 of display (50% r.F.) Maximum ±70pm or ±70 of display (50% r.F.) Maximum ±70pm or ±70 of display (60% r.F.) Maximum ±70pm or ±		ectrochemical sensor for	l ·
Pressure			
Humidity		200 / 4000 / 7	
Temperature			
Temperature			
H_S: =7%, H_S' <40%, C_PH_S' <85%, NO: <9%, NO_S' 0 to 20%, SO_S' 0%, C_PH_0' 0 0 (*1)	· · ·		
Ak345-5 -6 - Electrochemical sensor for hydrogen sulfide (H ₂ S) Response time	· · · · · · · · · · · · · · · · · · ·	-4 to 122°F (-20 to 50°C):	
T20: <10 seconds T20: <10 se		1	
T20: <10 seconds T90: <40 seconds			l ·
Pressure 800 to 1,200 hPa: Maximum ±3ppm or ±10% of display (1,000 hPa) Humidity 15 to 90% r.h.: Maximum ±3ppm or ±10% of display (50% r.F.) Temperature -14 to 104°F (-10 to 40°C): Maximum ±3ppm or ±10% of display (50% r.F.) Temperature -4 to 122°F (-20 to 50°C): Maximum ±3ppm or ±10% of display (68°F or 20°C) Cross sensitivities: SO₂: ≈20%, NO₂: ≈20%, NO∶ <2%, CO∶ <0.5%, H₂ <0.1% (*1) Expected lifetime: 3 years MK346-5 - Electrochemical sensor for sulfur dioxide (SO₂) Response time T90: <30 seconds Pressure 800 to 1,200 hPa: Maximum ±0.2ppm or ±5% of display (1,000 hPa) Humidity 15 to 90% r.h.: Maximum ±0.2ppm or ±5% of display (50% r.F.) Temperature -4 to 122°F (-20 to 50°C): Maximum ±0.2ppm or ±5% of display (50% r.F.) Temperature 3 years MK347-5 - Electrochemical sensor for nitrogen monoxide (NO) Response time T90: <30 seconds MK347-5 - Electrochemical sensor for nitrogen monoxide (NO) Response time T90: <30 seconds Pressure 800 to 1,200 hPa: Maximum ±1ppm or ±5% of display (1,000 hPa) MK347-5 - Electrochemical sensor for nitrogen monoxide (NO) Response time T90: <30 seconds Pressure 800 to 1,200 hPa: Maximum ±1ppm or ±7% of display (1,000 hPa) Humidity 15 to 90% r.h.: Maximum ±1ppm or ±7% of display (60% r.F.) Temperature -4 to 122°F (-20 to 50°C): Maximum ±2ppm or ±7% of display (60% r.F.) Temperature -4 to 122°F (-20 to 50°C): Maximum ±2ppm or ±7% of display (60% r.F.) Temperature -4 to 122°F (-20 to 50°C): Maximum ±2ppm or ±7% of display (60% r.F.) Temperature -4 to 122°F (-20 to 50°C): Maximum ±2ppm or ±7% of display (60% r.F.) Temperature -4 to 122°F (-20 to 50°C): Maximum ±2ppm or ±7% of display (60% r.F.) Temperature -4 to 122°F (-20 to 50°C): Maximum ±2ppm or ±7% of display (60% r.F.) Temperature -4 to 122°F (-20 to 50°C): Maximum ±2ppm or ±7% of display (60% r.F.)	/IK345-5 /-6 - EI	ectrochemical sensor for	nydrogen suifide (H ₂ S)
Humidity 15 to 90% r.h.: Maximum ±3ppm or ±10% of display (50% r.F.) Temperature 1-14 to 104°F (-10 to 40°C): Maximum ±3ppm or ±10% of display (68°F or 20°C) Temperature 4 to 122°F (-20 to 50°C): Maximum ±3ppm or ±15% of display (68°F or 20°C) Cross sensitivities: SO₂ ≈ 20%, NO₂ ≈ 20%, NO∶ <2%, CO∶ <0.5%, H₂ <0.1% (*1) Expected lifetime: 3 years MK346-5 - Electrochemical sensor for sulfur dioxide (SO₂) Response time T90; <30 seconds Pressure 800 to 1,200 hPa: Maximum ±0.2ppm or ±5% of display (1,000 hPa) Humidity 15 to 90% r.h.: Maximum ±0.2ppm or ±5% of display (68°F or 20°C) Cross sensitivities: NO₂ ≈ 100%, CO∶ <1%, H₂S∶ 0%, NO∶ 0% (*1) Expected lifetime: 3 years MK347-5 - Electrochemical sensor for nitrogen monoxide (NO) Response time T90; <30 seconds Pressure 800 to 1,200 hPa: Maximum ±0.2ppm or ±5% of display (68°F or 20°C) Maximum ±0.2ppm or ±5% of display (1,000 hPa) MK347-5 - Electrochemical sensor for nitrogen monoxide (NO) Response time T90; <30 seconds Pressure 800 to 1,200 hPa: Maximum ±1ppm or ±7% of display (1,000 hPa) Humidity 15 to 90% r.h.: Maximum ±1ppm or ±7% of display (50% r.F.) Temperature -4 to 122°F (-20 to 50°C): Maximum ±2ppm or ±7% of display (50% r.F.) Temperature -4 to 122°F (-20 to 50°C): Maximum ±2ppm or ±7% of display (68°F or 20°C) Cross sensitivities: NO₂; <30%, H₂S: ≈10%, CO: 0%, SO₂; 0% (*1) Expected lifetime: 2 to 3 years	Response time		T20: <10 seconds T90: <40 seconds
Temperature	Pressure	800 to 1,200 hPa:	Maximum ±3ppm or ±10% of display (1,000 hPa)
Temperature -4 to 122°F (-20 to 50°C): Maximum ±3ppm or ±15% of display (68°F or 20°C) Cross sensitivities: SO₂; ≈20%, NO₂; ≈20%, NO: <2%, CO: <0.5%, H₂ <0.1% (*1) Expected lifetime: 3 years MK346-5 - Electrochemical sensor for sulfur dioxide (SO₂) Response time T90: <30 seconds Pressure 800 to 1,200 hPa: Maximum ±0.2ppm or ±5% of display (1,000 hPa) Humidity 15 to 90% r.h.: Maximum ±0.2ppm or ±5% of display (50% r.F.) Temperature -4 to 122°F (-20 to 50°C): Maximum ±0.2ppm or ±5% of display (68°F or 20°C) Cross sensitivities: NO₂; ≈100%, CO: <1%, H₂S: 0%, NO: 0% (*1) Expected lifetime: 3 years MK347-5 - Electrochemical sensor for nitrogen monoxide (NO) Response time T90: <30 seconds Pressure 800 to 1,200 hPa: Maximum ±1ppm or ±7% of display (1,000 hPa) Humidity 15 to 90% r.h.: Maximum ±1ppm or ±7% of display (1,000 hPa) Humidity 15 to 90% r.h.: Maximum ±1ppm or ±7% of display (50% r.F.) Temperature -4 to 122°F (-20 to 50°C): Maximum ±2ppm or ±7% of display (68°F or 20°C) Cross sensitivities: -4 to 122°F (-20 to 50°C): Maximum ±2ppm or ±7% of display (68°F or 20°C) Cross sensitivities: -4 to 122°F (-20 to 50°C): Maximum ±2ppm or ±7% of display (68°F or 20°C) Cross sensitivities: -4 to 122°F (-20 to 50°C): Maximum ±2ppm or ±7% of display (68°F or 20°C) Cross sensitivities: -4 to 122°F (-20 to 50°C): Maximum ±2ppm or ±7% of display (68°F or 20°C) Cross sensitivities: -4 to 122°F (-20 to 50°C): Maximum ±2ppm or ±7% of display (68°F or 20°C) Cross sensitivities: -4 to 122°F (-20 to 50°C): Maximum ±2ppm or ±7% of display (68°F or 20°C)	Humidity	15 to 90% r.h.:	Maximum ±3ppm or ±10% of display (50% r.F.)
Cross sensitivities: \$0_2: ≈20%, NO₂: ≈20%, NO: <2%, CO: <0.5%, H₂ <0.1% (*1)	Temperature	-14 to 104°F (-10 to 40°C):	Maximum ±3ppm or ±10% of display (68°F or 20°C)
Expected lifetime: 3 years MK346-5 - Electrochemical sensor for sulfur dioxide (SO₂) Response time T90: <30 seconds	Temperature	-4 to 122°F (-20 to 50°C):	Maximum ±3ppm or ±15% of display (68°F or 20°C)
MK346-5 - Electrochemical sensor for sulfur dioxide (SO ₂) Response time	Cross sensitivities:		SO ₂ : ≈20%, NO ₂ : ≈20%, NO: <2%, CO: <0.5%, H ₂ <0.1% (*1)
T90: <30 seconds	Expected lifetime:		3 years
Pressure 800 to 1,200 hPa: Maximum ±0.2ppm or ±5% of display (1,000 hPa) Humidity 15 to 90% r.h.: Maximum ±0.2ppm or ±5% of display (50% r.F.) Temperature -4 to 122°F (-20 to 50°C): Maximum ±0.2ppm or ±5% of display (68°F or 20°C) Cross sensitivities: NO₂: ≈100%, CO: <1%, H₂S: 0%, NO: 0% (*1) Expected lifetime: 3 years MK347-5 - Electrochemical sensor for nitrogen monoxide (NO) Response time T90: <30 seconds Pressure 800 to 1,200 hPa: Maximum ±1ppm or ±7% of display (1,000 hPa) Humidity 15 to 90% r.h.: Maximum ±1ppm or ±7% of display (50% r.F.) Temperature -4 to 122°F (-20 to 50°C): Maximum ±2ppm or ±7% of display (68°F or 20°C) Cross sensitivities: NO₂: <30%, H₂S: ≈10%, CO: 0%, SO₂: 0% (*1) Expected lifetime: 2 to 3 years	L		
Humidity 15 to 90% r.h.: Maximum ±0.2ppm or ±5% of display (50% r.F.) Temperature -4 to 122°F (-20 to 50°C): Maximum ±0.2ppm or ±5% of display (68°F or 20°C) Cross sensitivities: NO₂: ≈100%, CO: <1%, H₂S: 0%, NO: 0% (*1) Expected lifetime: 3 years MK347-5 - Electrochemical sensor for nitrogen monoxide (NO) Response time T90: <30 seconds Pressure 800 to 1,200 hPa: Maximum ±1ppm or ±7% of display (1,000 hPa) Humidity 15 to 90% r.h.: Maximum ±1ppm or ±7% of display (50% r.F.) Temperature -4 to 122°F (-20 to 50°C): Maximum ±2ppm or ±7% of display (68°F or 20°C) Cross sensitivities: NO₂: <30%, H₂S: ≈10%, CO: 0%, SO₂: 0% (*1) Expected lifetime: 2 to 3 years	<u> </u>	rochemical sensor for su	lfur dioxide (SO ₂)
Temperature	/ //K346-5 - Electi	rochemical sensor for su	
Cross sensitivities: NO₂: ≈100%, CO: <1%, H₂S: 0%, NO: 0% (*1)	/IK346-5 - Electi		T90: <30 seconds
Tyo: <30 seconds Tyo: <30 s	//K346-5 - Electi Response time Pressure	800 to 1,200 hPa:	T90: <30 seconds Maximum ±0.2ppm or ±5% of display (1,000 hPa)
MK347-5 - Electrochemical sensor for nitrogen monoxide (NO) Response time T90: <30 seconds	//K346-5 - Electi Response time Pressure Humidity	800 to 1,200 hPa: 15 to 90% r.h.:	T90: <30 seconds Maximum ±0.2ppm or ±5% of display (1,000 hPa) Maximum ±0.2ppm or ±5% of display (50% r.F.)
Response time T90: <30 seconds	AK346-5 - Electing Response time Pressure Humidity Temperature	800 to 1,200 hPa: 15 to 90% r.h.:	T90: <30 seconds Maximum ±0.2ppm or ±5% of display (1,000 hPa) Maximum ±0.2ppm or ±5% of display (50% r.F.) Maximum ±0.2ppm or ±5% of display (68°F or 20°C)
Pressure 800 to 1,200 hPa: Maximum ±1ppm or ±7% of display (1,000 hPa) Humidity 15 to 90% r.h.: Maximum ±1ppm or ±7% of display (50% r.F.) Temperature -4 to 122°F (-20 to 50°C): Maximum ±2ppm or ±7% of display (68°F or 20°C) Cross sensitivities: NO₂: <30%, H₂S: ≈10%, CO: 0%, SO₂: 0% (*1) Expected lifetime: 2 to 3 years	MK346-5 - Electi Response time Pressure Humidity Temperature Cross sensitivities:	800 to 1,200 hPa: 15 to 90% r.h.:	T90: <30 seconds Maximum ±0.2ppm or ±5% of display (1,000 hPa) Maximum ±0.2ppm or ±5% of display (50% r.F.) Maximum ±0.2ppm or ±5% of display (68°F or 20°C) NO ₂ : ≈100%, CO: <1%, H ₂ S: 0%, NO: 0% (*1)
Humidity 15 to 90% r.h.: Maximum ±1ppm or ±7% of display (50% r.F.) Temperature -4 to 122°F (-20 to 50°C): Maximum ±2ppm or ±7% of display (68°F or 20°C) Cross sensitivities: NO₂: <30%, H₂S: ≈10%, CO: 0%, SO₂: 0% (*1) Expected lifetime: 2 to 3 years	AK346-5 - Electing Response time Pressure Humidity Temperature Cross sensitivities: Expected lifetime:	800 to 1,200 hPa: 15 to 90% r.h.: -4 to 122°F (-20 to 50°C):	T90: <30 seconds Maximum ±0.2ppm or ±5% of display (1,000 hPa) Maximum ±0.2ppm or ±5% of display (50% r.F.) Maximum ±0.2ppm or ±5% of display (68°F or 20°C) NO₂: ≈100%, CO: <1%, H₂S: 0%, NO: 0% (*1) 3 years
Temperature	//K346-5 - Electronic Response time Pressure Humidity Temperature Cross sensitivities: Expected lifetime: //K347-5 - Electronic Response time	800 to 1,200 hPa: 15 to 90% r.h.: -4 to 122°F (-20 to 50°C):	T90: <30 seconds Maximum ±0.2ppm or ±5% of display (1,000 hPa) Maximum ±0.2ppm or ±5% of display (50% r.F.) Maximum ±0.2ppm or ±5% of display (68°F or 20°C) NO₂: ≈100%, CO: <1%, H₂S: 0%, NO: 0% (*1) 3 years rogen monoxide (NO)
Cross sensitivities: NO_2 : <30%, H_2 S: \approx 10%, CO: 0%, SO_2 : 0% (*1) Expected lifetime: 2 to 3 years	//K346-5 - Electing Response time Pressure Humidity Temperature Cross sensitivities: Expected lifetime: //K347-5 - Electing Response time	800 to 1,200 hPa: 15 to 90% r.h.: -4 to 122°F (-20 to 50°C): rochemical sensor for nit	T90: <30 seconds Maximum ±0.2ppm or ±5% of display (1,000 hPa) Maximum ±0.2ppm or ±5% of display (50% r.F.) Maximum ±0.2ppm or ±5% of display (68°F or 20°C) NO₂: ≈100%, CO: <1%, H₂S: 0%, NO: 0% (*1) 3 years rogen monoxide (NO) T90: <30 seconds
Expected lifetime: 2 to 3 years	AK346-5 - Election Response time Pressure Humidity Temperature Cross sensitivities: Expected lifetime: AK347-5 - Election Response time Pressure	800 to 1,200 hPa: 15 to 90% r.h.: -4 to 122°F (-20 to 50°C): rochemical sensor for nit	T90: <30 seconds Maximum ±0.2ppm or ±5% of display (1,000 hPa) Maximum ±0.2ppm or ±5% of display (50% r.F.) Maximum ±0.2ppm or ±5% of display (68°F or 20°C) NO₂: ≈100%, CO: <1%, H₂S: 0%, NO: 0% (*1) 3 years rogen monoxide (NO) T90: <30 seconds Maximum ±1ppm or ±7% of display (1,000 hPa)
Expected lifetime: 2 to 3 years	Response time Pressure Humidity Temperature Cross sensitivities: Expected lifetime: MK347-5 - Electi Response time Pressure Humidity	800 to 1,200 hPa: 15 to 90% r.h.: -4 to 122°F (-20 to 50°C): rochemical sensor for nit 800 to 1,200 hPa: 15 to 90% r.h.:	T90: <30 seconds Maximum ±0.2ppm or ±5% of display (1,000 hPa) Maximum ±0.2ppm or ±5% of display (50% r.F.) Maximum ±0.2ppm or ±5% of display (68°F or 20°C) NO₂: ≈100%, CO: <1%, H₂S: 0%, NO: 0% (*1) 3 years rogen monoxide (NO) T90: <30 seconds Maximum ±1ppm or ±7% of display (1,000 hPa) Maximum ±1ppm or ±7% of display (50% r.F.)
Warm-up time: From 3 minutes up to 1 day, depending on the length of time the detector has been turned off	Response time Pressure Humidity Temperature Cross sensitivities: Expected lifetime: MK347-5 - Electi Response time Pressure Humidity Temperature	800 to 1,200 hPa: 15 to 90% r.h.: -4 to 122°F (-20 to 50°C): rochemical sensor for nit 800 to 1,200 hPa: 15 to 90% r.h.:	T90: <30 seconds Maximum ±0.2ppm or ±5% of display (1,000 hPa) Maximum ±0.2ppm or ±5% of display (50% r.F.) Maximum ±0.2ppm or ±5% of display (68°F or 20°C) NO₂: ≈100%, CO: <1%, H₂S: 0%, NO: 0% (*1) 3 years rogen monoxide (NO) T90: <30 seconds Maximum ±1ppm or ±7% of display (1,000 hPa) Maximum ±1ppm or ±7% of display (50% r.F.) Maximum ±2ppm or ±7% of display (68°F or 20°C)
	//K346-5 - Electronic Response time Pressure Humidity Temperature Cross sensitivities: Expected lifetime: //K347-5 - Electronic Response time Pressure Humidity Temperature Cross sensitivities:	800 to 1,200 hPa: 15 to 90% r.h.: -4 to 122°F (-20 to 50°C): rochemical sensor for nit 800 to 1,200 hPa: 15 to 90% r.h.:	T90: <30 seconds Maximum ±0.2ppm or ±5% of display (1,000 hPa) Maximum ±0.2ppm or ±5% of display (50% r.F.) Maximum ±0.2ppm or ±5% of display (68°F or 20°C) NO₂: ≈100%, CO: <1%, H₂S: 0%, NO: 0% (*1) 3 years rogen monoxide (NO) T90: <30 seconds Maximum ±1ppm or ±7% of display (1,000 hPa) Maximum ±1ppm or ±7% of display (50% r.F.) Maximum ±2ppm or ±7% of display (68°F or 20°C) NO₂: <30%, H₂S: ≈10%, CO: 0%, SO₂: 0% (*1)

MK348-5 - Electrochemical sensor for nitrogen dioxide (NO ₂)			
Response time		T90: <30 seconds	
Pressure	800 to 1,200 hPa:	Maximum ±0.3ppm or ±5% of display (1,000 hPa)	
Humidity	15 to 90% r.h.:	Maximum ±0.3ppm or ±5% of display (50% r.F.)	
Temperature	-4 to 122°F (-20 to 50°C):	Maximum ±0.3ppm or ±5% of display (68°F or 20°C)	
Cross sensitivities:		Cl ₂ : ≈100%, H ₂ S: ≈8%, CO: 0%, SO ₂ : 0%, NO: 0% (*1)	
Expected lifetime:		3 years	
MK349-5 - Electro	ochemical sensor for ph	osgene (COCI ₂)	
Response time		T90: <150 seconds	
Pressure	800 to 1,200 hPa:	Maximum ±0.02ppm or ±10% of display (1,000 hPa)	
Humidity	10 to 95% r.h.:	Maximum ±0.02ppm or ±10% of display (50% r.F.)	
Temperature	-4 to 104°F (-20 to +40°C):	Maximum ±0.02ppm or ±10% of display (68°F or 20°C)	
Cross sensitivities:		C ₂ H ₆ O=CO ₂ =CO=Cl ₂ =H ₂ =HF=PH3=SO ₂ : 0% HCN=H ₂ S: 0% (longer exposure to gas can poison the sensor) (*1)	
Expected lifetime:		1 to 1.5 years	
MK353-5 - Electro	ochemical sensor for ph	osphine (PH ₃)	
Response time		T90: <90 seconds	
Pressure	800 to 1,200 hPa:	Maximum ±0.05ppm or ±10% of display (1,000 hPa)	
Humidity	15 to 90% r.h.:	Maximum ±0.05ppm or ±10% of display (50% r.F.)	
Temperature	-4 to 122°F (-20 to 50°C):	Maximum ±0.05ppm or ±10% of display (68°F or 20°C)	
Cross sensitivities:	,	H ₂ : ≈3%, SO ₂ : ≈20%, SiH ₄ : ≈90%, GeH ₄ : ≈85%, B ₂ H ₆ : ≈35%, AsH ₃ : 0%, C ₂ H ₄ : <2%, CO: <0.1% (*1)	
Expected lifetime:		2 to 3 years	
Warm-up time:			
MK369-5 /-6 Flect	trochemical sensor for o	carbon monoxide (CO-H)	
		. , ,	
Response time	900 to 1 200 hDo:	T20: <10 seconds T90: <30 seconds	
Pressure	800 to 1,200 hPa:	Maximum ±3ppm or ±10% of display (1,000 hPa)	
Humidity	15 to 90% r.h.:	Maximum ±3ppm or ±10% of display (50% r.F.)	
Temperature	-4 to 122°F (-20 to 50°C):	Maximum ±3ppm or ±15% of display (68°F or 20°C)	
Cross sensitivities:		H ₂ : <10%, NO: <9%, H ₂ S: 0%, SO ₂ : 0% (*1)	
Expected lifetime:		2 to 3 years	
MK377-5 - Electro	MK377-5 - Electrochemical sensor for saline (SiH ₄)		
Response time		T90: <70 seconds	
Pressure	800 to 1,200 hPa:	Maximum ±0.1ppm or ±10% of display (1,000 hPa)	
Humidity	15 to 90% r.h.:	Maximum ±0.1ppm or ±10% of display (50% r.F.)	
Temperature	-4 to 122°F (-20 to 50°C):	Maximum ±0.1ppm or ±10% of display (68°F or 20°C)	
Cross sensitivities:		PH ₃ : ≈110%, GeH ₄ : ≈95%, AsH ₃ : ≈90%, B ₂ H ₆ : ≈40%, SO ₂ : ≈20%, C ₂ H ₄ : ≈2%, CO: <1%, H ₂ : <0.05% (*1)	
Expected lifetime:		2 to 3 years	
MK393-5 - Electrochemical sensor for ammonia (NH ₃)			
Response time		T90: <60 seconds	
Pressure	800 to 1,200 hPa:	Maximum ±1ppm or ±10% of display (1,000 hPa)	
Humidity	10 to 95% r.h.:	Maximum ±1ppm or ±10% of display (50% r.F.)	
Temperature	-4 to 122°F (-20 to +50°C):	Maximum ±1(2)ppm or ±10(20)% of display (68°F or 20°C)	
Cross sensitivities:	. ,	H ₂ S: ≈10%, CO: ≈0%, CO ₂ : ≈0%, H ₂ : ≈0% (*1)	
Expected lifetime:		2 to 3 years	
Warm-up time:		From 4 minutes up to 5 days, depending on the length of time the detector has been turned off	
(*1): Displayed value wit	h reference to the supplied gas	concentration, which lies in the range of the TLV value	

MK379-5 - Electr	ochemical sensor for eth	nylene oxide (C ₂ H ₄ O)	
Response time		T90: <120 seconds	
Pressure	800 to 1,200 hPa:	Maximum ±1ppm or ±15% of display (1,000 hPa)	
Humidity	15 to 90% r.h.:	Maximum ±2ppm or ±15% of display (50% r.F.)	
Temperature	32 to 86°F (0 to +30°C): -4 to 122°F (-20 to 50°C):	Maximum ±1ppm or ±15% of display (68°F or 20°C) Maximum ±2ppm or ±20% of display (68°F or 20°C)	
Cross sensitivities:		CO: ≈40%, CH ₄ O: ≈150%, C ₂ H ₂ : ≈125%, CH ₂ O: ≈120%, CH ₄ S: ≈100%, C ₂ H ₄ : ≈80%, C ₂ H ₆ O: ≈55%, C ₄ H ₁₀ O: ≈40%, C ₇ H ₈ : ≈20%, MEK: ≈10% u.a. (*1)	
Expected lifetime:		2 to 3 years	
Warm-up time:		From 4 minutes up to 7 days, depending on the length of time the detector has been turned off	
MK389-6 - Electr	ochemical sensor for ca	rbon monoxide (CO)	
Response time		T20: <10 seconds T90: <30 seconds	
Pressure	800 to 1,200 hPa:	Maximum ±3ppm or ±7% of display (1,000 hPa)	
Humidity	15 to 90% r.h.:	Maximum ±3ppm or ±7% of display (50% r.F.)	
Temperature	14 to 104°F (-10 to 40°C): -4 to 122°F (-20 to 50°C):	Maximum ±3ppm or ±7% of display (68°F or 20°C) Maximum ±3ppm or ±15% of display (68°F or 20°C)	
Cross sensitivities:		H ₂ : ≈25%, NO: ≈25%, H ₂ S=NO ₂ =SO ₂ =CO ₂ = Cl ₂ =NH ₃ : 0% (*1)	
Expected lifetime:		3 to 4 years	
MK390-5 - Electr	ochemical sensor for ch	lorine (Cl ₂)	
Response time		T90: <30 seconds	
Pressure	800 to 1,200 hPa:	Maximum ±0.2ppm or ±10% of display (1,000 hPa)	
Humidity	10 to 95% r.h.:	Maximum ±0.2ppm or ±10% of display (50% r.F.)	
Temperature	-4 to 122°F (-20 to 50°C):	Maximum ±0.2ppm or ±10% of display (68°F or 20°C)	
Cross sensitivities:		F ₂ : ≈44%, ClO ₂ : ≈22%, NO ₂ : ≈12%, H ₂ S: ≈-3%, HCl: <2%, CO: 0%, SO ₂ : 0% (*1)	
Expected lifetime:		2 to 3 years	
MK391-5 - Electr	ochemical sensor for ch	lorine dioxide (CIO ₂)	
Response time		T90: <120 seconds	
Pressure	800 to 1,200 hPa:	Maximum ±0.05ppm or ±10% of display (1,000 hPa)	
Humidity	10 to 95% r.h.:	Maximum ±0.05ppm or ±10% of display (50% r.F.)	
Temperature	-4 to 122°F (-20 to 50°C):	Maximum ±0.05ppm or ±10% of display (68°F or 20°C)	
Cross sensitivities:		Cl_2 : \approx 90%, H_2S : \approx -0.2%, $H_2=CO_2=CO=GeH_4=B_2H_6$: 0%, available but not defined: NO_2 , O_3 , and F_2 (*1)	
Expected lifetime:		2 to 3 years	
MK392-5 - Electrochemical sensor for hydrogen chloride (HCI)			
Response time		T90: <90 seconds	
Pressure	800 to 1,200 hPa:	Maximum ±1ppm or ±10% of display (1,000 hPa)	
Humidity	10 to 95% r.h.:	Maximum ±1ppm or ±10% of display (50% r.F.)	
Temperature	-4 to 122°F (-20 to 50°C):	Maximum ±1ppm or ±10% of display (68°F or 20°C)	
Cross sensitivities:		PH ₃ : 300%, H ₂ S: 28%, Cl ₂ : 20%, HCN: 7%, CO: 1%, C ₂ H ₆ O=CO ₂ =H ₂ =HF=N ₂ : 0% (*1)	
Expected lifetime:		2 to 3 years	
MK393-5 - Electr	MK393-5 - Electrochemical sensor for ammonia (NH ₃)		
Response time		T90: <60 seconds	
Pressure	800 to 1,200 hPa:	Maximum ±1ppm or ±10% of display (1,000 hPa)	
Humidity	10 to 95% r.h.:	Maximum ±1ppm or ±10% of display (50% r.F.)	
Temperature	-4 to 122°F (-20 to 50°C):	Maximum ±1ppm or ±15% of display (68°F or 20°C)	
Cross sensitivities:	, , , ,	CO: 0%, CO ₂ : 0%, H ₂ : 0%, C ₂ H ₆ O: 0%, Cl ₇ : 0%, HCN: 0%, N ₇ : 0%, H ₇ S: 0% (in minute range) (*1)	
Expected lifetime:		2 to 3 years	
	ith reference to the according to	l *	
(*1): Displayed value with reference to the supplied gas concentration, which lies in the range of the TLV value			

	T90: <90 seconds
800 to 1,200 hPa:	Maximum ± 5ppm or ±10% of display (1,000 hPa)
15 to 90% r.h.:	Maximum ± 5ppm or ±10% of display (50% r.F.)
-4 to 122°F (-20 to 50°C):	Maximum ±10ppm or ±20% of display (68°F or 20°C)
	CO: <20%, H ₂ S: <20%, NO: 30%, HCN: ≈30%, SO ₂ :0%, NO ₃ : 0%, Cl ₂ : 0%, HCl: 0%, C ₂ H ₄ : ≈80% (*1)
	2 to 3 years
emical sensor for hy	drogen (H ₂) (*2)
	T90: <90 seconds
800 to 1,200 hPa:	Maximum ±0.01% volume or ±10% of display (1,000 hPa)
· · · · · · · · · · · · · · · · · · ·	Maximum ±0.01% volume or ±10% of display (50% r.F.)
	Maximum ±0.02% volume or ±20% of display (68°F or 20°C)
	CO: <15%, Cl,: ≈800% (*1)
	2 to 3 years
mical concor for by	drogen (H) (*2)
inical sensor for riy	
	T90: <90 seconds
800 to 1,200 hPa:	Maximum ±0.01% volume or ±10% of display (1,000 hPa)
10 to 90% r.h.:	Maximum ±0.01% volume or ±10% of display (50% r.F.)
-4 to 122°F (-20 to 50°C):	Maximum ±0.02% volume or ±25% of display (68°F or 20°C)
	CO: <15% (*1)
	2 to 3 years
	From 4 minutes up to 3 days, depending on the length of time the detector has been turned off
mical sensor for tet	rahydrothiophen (THT) (C ₄ H ₈ S)
	T90: <30 seconds
800 to 1,200 hPa:	Maximum ±1mg/m³ or ±10% of display (1,000 hPa)
10 to 95% r.h.:	Maximum ±1mg/m³ or ±10% of display (50% r.F.)
14 to 113°F (-10 to 45°C):	Maximum ±2mg/m³ or ±15% of display (68°F or 20°C)
	CO_2 : 0% 4 mg/m³ at 1,000 ppm CO, 150 mg/m³ at 1% volume H_2 , 2 mg/m³ at 2 ppm SO_2 216 mg/m³ at 1,300 ppm CH_4O , -3 mg/m³ at 10 ppm NO_2
emical sensor for hy	drogen cyanide (HCN)
	T90: <60 seconds
800 to 1,200 hPa:	Maximum ±0.5 ppm or ±10% of display (1,000 hPa)
· · · · · · · · · · · · · · · · · · ·	Maximum ±0.5 ppm or ±10% of display (50% r.F.)
	Maximum ±0.5 ppm or ±15% of display (68°F or 20°C)
	NO,: -120%, Cl,: ≈-20%, CO: 0%, CO,: 0%, H ₂ : 0%, HF: 0%, NO: 0%, PH ₃ : 0% (*1)
	2 years
mical sensor for ozo	one (O3)
	T90: <60 seconds
800 to 1,200 hPa:	Maximum ±0.03 ppm or ±10% of display (1,000 hPa)
10 to 95% r.h.:	Maximum ±0.03 ppm or ±10% of display (50% r.F.)
14 to 113°F(-10 to 45°C):	Maximum ±0.03 ppm or ±15% of display (68°F or 20°C)
7	Cl ₂ : 70-210%, ClO ₂ : 60-180%, NO ₂ : 60-80, F ₂ : ≈70 PH ₃ : 10 H ₂ : ≈0, HCN: 0.3%, CO=CO ₂ =HF: 0% (*1)
	15 to 90% r.h.: -4 to 122°F (-20 to 50°C): emical sensor for hy 800 to 1,200 hPa: 10 to 90% r.h.: -4 to 122°F (-20 to 50°C): emical sensor for hy 800 to 1,200 hPa: 10 to 90% r.h.: -4 to 122°F (-20 to 50°C): emical sensor for tet 800 to 1,200 hPa: 10 to 95% r.h.: 14 to 113°F (-10 to 45°C): emical sensor for hy 800 to 1,200 hPa: 10 to 95% r.h.: -4 to 122°F (-20 to 50°C): emical sensor for oz emical sensor for oz

MK412-5 - Electrochemical sensor for hydrogen fluoride (HF)

Response time		T50: <40 seconds T90: <90 seconds
Pressure	800 to 1,200 hPa:	Maximum ±0.2 ppm or ±10% of display (1,000 hPa)
Humidity	10 to 95% r.h.:	Maximum ±0.2 ppm or ±10% of display (50% R.H.)
Temperature	-4 to 104°F(-20 to 40°C):	Maximum ±0.2 ppm or ±10% of display (68°F or 20°C)
Cross sensitivities:		HCL: 66%, CL ₂ : 40%, CO=NO ₂ =H ₂ S=H ₂ =0%
Expected lifetime:		1 - 2 years

^{(*1):} Displayed value with reference to the supplied gas concentration, which lies in the range of the TLV value.

Alarm Thresholds – Standard Settings and Test Gas Chart

Instantaneous alarms as with the TRGS 900 (Version 2000)

Detection Range	Alarm 1	Alarm 2	Alarm 3	Cal. Gas	
25% volume O ₂	Oxygen	19.5 ₽	17.0 ₽	23.5 🕆	20.9 % vol.
4.00% volume H ₂	Hydrogen (*2)	0.2 (*2)	0.4 (*2)	0.6 (*2)	2.0 % vol.
2,000 ppm H ₂	Hydrogen (*2)	1,000 (*2)	1,500 (*2)	2,000 (*2)	2,000.0
1,000/2,000 ppm CO	Carbon monoxide	35.0	200.0	300.0	200.0
300/500 ppm CO	Carbon monoxide	35.0	200.0	300.0	200.0
100 ppm H ₂ S	Hydrogen sulfide	10.0	15.0	100.0	20.0
500 ppm NH ₃	Ammonia	20.0	40.0	200.0	100.0
200 ppm NH ₃	Ammonia	20.0	40.0	200.0	100.0
100 ppm NO	Nitrogen monoxide	25.0	50.0	100.0	50.0
10.0 ppm SO ₂	Sulfur dioxide	2.0	5.0	10.0	5.0
50.0 ppm HCN	Hydrogen cyanide	5.0	15.0	50.0	20.0
30.0 ppm HCl	Hydrogen chloride	5.0	10.0	30.0	10.0
20.0 ppm C ₂ H ₄ O	Ethylene oxide (ETO)	5.0 (*3)	10.0	20.0	10.0
20.0 ppm SiH ₄	Silane (SIL)	5.0	10.0	20.0	10.0
10.0 ppm PH ₃	Phosphine	0.3 (*3)	0.4 (*3)	1.0	5.0
2.00 ppm COCl ₂	Phosgene (PGN)	0.1 (*3)	0.2 (*3)	1.0	1.0
100.0 mg/m ³ C ₄ H ₈ S	Tetrahydrothiophen (THT)	25.0	50.0	100.0	37.0
50.0 ppm NO ₂	Nitrogen dioxide		5.0	10.0	10.0
10.0 ppm Cl ₂	Chlorine		1.0	10.0	10.0
1.00 ppm O ₃	Ozone	0.1	0.2	1.0	1.0 (*4)
2.00 ppm CIO ₂	Chlorine dioxide	0.1	0.2	1.0	1.0 (*4)
10.0 ppm HF	Hydrogen Fluoride	1.0	2.0	10.0	10 ppm
					HCL or
	the level evaluation limit for primary or	L			7 HF(*4)

^{(*2):} Not approved for monitoring the lower explosion limit for primary explosion protection.

^{(*2):} Not approved for monitoring the lower explosion limit for primary explosion protection.

^{(*3):} Reliable TLV (threshold limit value) monitoring is not possible with the sensor technology currently available.

^{(*4):} Gas generator required.

Technical Data

Detector type:	Micro IV
Detection principle:	Electrochemical sensor (EC)
Detection ranges:	See Sensors and Detection Ranges
Response time t90:	See Sensor Specifications
Expected sensor life:	See Sensor Specifications
Climate effects:	See Sensor Specifications
Display:	LCD Display with backlight illumination
Alarm:	Visual and audible 3 instantaneous concentration alarms See Alarm Thresholds
Gas supply:	Diffusion
Zero point/Calibration:	With calibration adapter at a flow rate of 0.5 to 0.6 l/min *
Climate conditions:	
For operation:	-4 to 131(113)°F (-20 to 55(45)°C) / 5 to 95% r.h. / 800 to 1,200 hPa See Sensor Specifications
For storage:	·
Power supply:	1 AA 1.5V Type: DURACELL MN1500 or Energizer AA
Operational time:	6 months (time may be reduced depending on alarm frequency)
Approval:	c-UL-us Class 1, Div. 1, Groups A, B, C, D Temperature Code T3C

^{* 1.0} I/min. for Cl2, ClO₂, O₃, and HCl gases.

Warranty

GfG Instrumentation warrants our products to be free from defects in material and workmanship when used for their intended purpose, and agrees to remedy any such defect or to furnish a new part (at the option of GfG Instrumentation) in exchange for any part of any product that we manufacture that under normal use is found to be defective; provided that the product is returned, by the purchaser, to GfG's factory, intact, for our examination, with all transportation costs prepaid, and provided that such examination reveals, in our judgment, that it is defective.

This warranty does not extend to any products that have been subjected to misuse, neglect, accident, or unauthorized modifications; nor does it extend to products used contrary to the instructions furnished by us or to products that have been repaired or altered outside of our factory. No agent or reseller of GfG Instrumentation may alter the above statements.

GfG Instrumentation, Inc.

1194 Oak Valley Dr. Suite 20 Ann Arbor, MI 48108 USA

US/Canada: (800) 959-0329 US/Canada Fax: (734) 769-1888 International: +1 734 769 0573 International Fax: +1 734 769 1888 Website: www.goodforgas.com

